

RQM2201DNS

Silicon N Channel MOS FET Power Switching

REJ03G1492-0200 Rev.2.00 Apr 16, 2007


Features

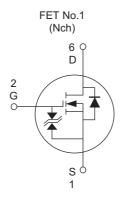
- Small, thin and leadless type package (3×3 mm, t = 0.8 mm max.)
- Two FET chips are mounted in one package
- High density mounting
- High speed switching. (Ciss = 200 pF typ)
- $V_{DSS} \ge 60 \text{ V}$ and capable of 2.5 V gate drive

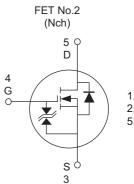
Outline

RENESAS Package code: PWSN0006ZA-A (Package name: WSON0303-6 <HWSON-6>)









1, 3: Source 2, 4: Gate 5, 6: Drain

Notes:

- 1. Marking is "M2201".
- The following maximum ratings and electric characteristics are applied to both FET1 and FET2.

Absolute Maximum Ratings

 $(Ta = 25^{\circ}C)$

Item	Symbol	Symbol Ratings	
Drain to source voltage	V _{DSS}	60	V
Gate to source voltage	V_{GSS}	±12	V
Drain current	I _D	2	A
Drain peak current	I _{D(pulse)} Note1	8	А
Body - drain diode reverse drain current	I _{DR}	2	A
Channel dissipation	Pch Note2	1	W
Channel dissipation	Pch Note3	1.5	W
Channel temperature	Tch	150	°C
Storage temperature	Tstg	-55 to +150	°C

Notes: 1. PW \leq 10 μ s, Duty cycle \leq 1%

- 2. 1 Drive operation: When using the glass epoxy board (FR-4 $40 \times 40 \times 1$ mm)
- 3. 2 Drive operation: When using the glass epoxy board (FR-4 $40 \times 40 \times 1$ mm)

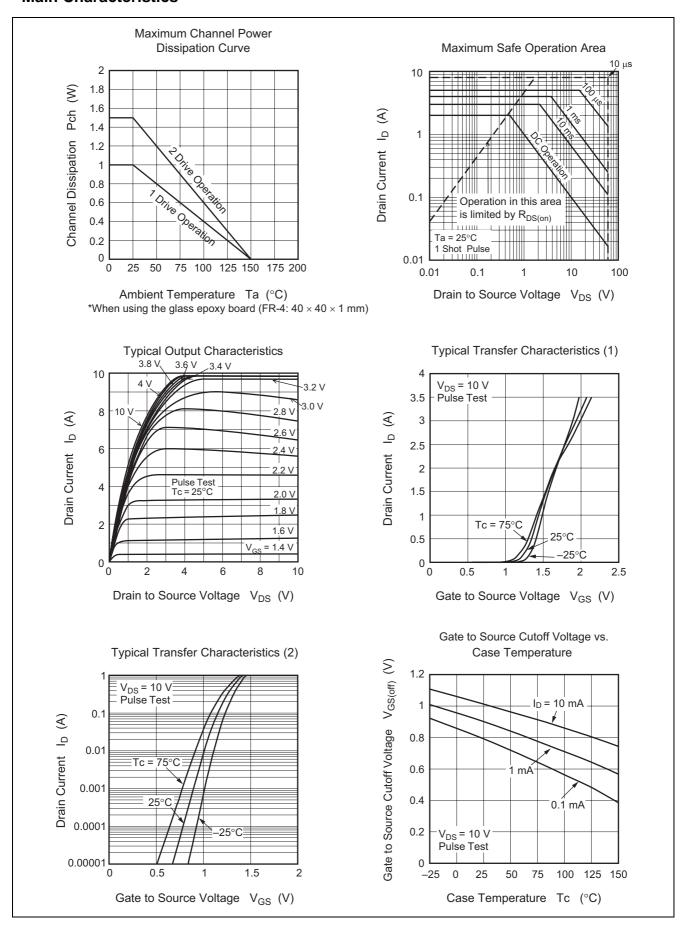
Electrical Characteristics

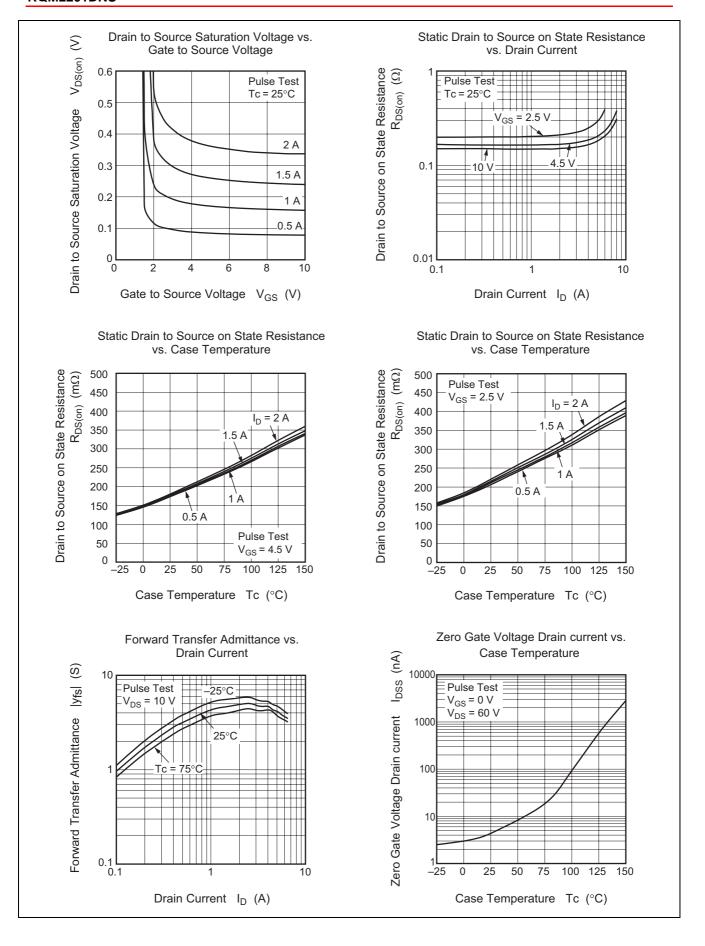
 $(Ta = 25^{\circ}C)$

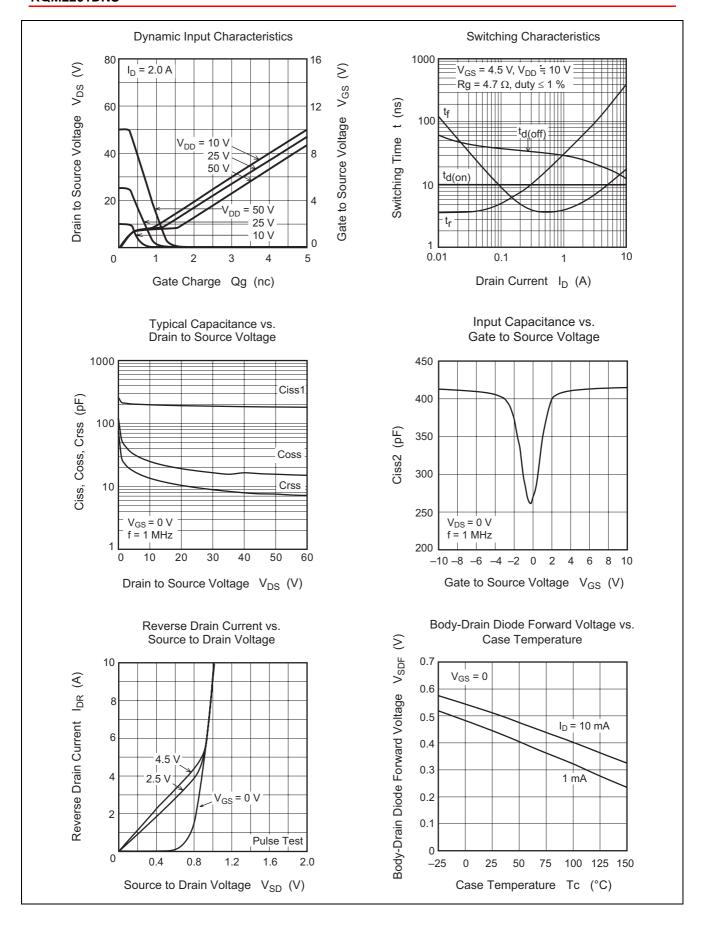
Item	Symbol	Min	Тур	Max	Unit	Test conditions	
Drain to source breakdown voltage	$V_{(BR)DSS}$	60	_	_	V	$I_D = 10 \text{ mA}, V_{GS} = 0$	
Gate to source breakdown voltage	$V_{(BR)GSS}$	+12	_	_	V	$I_G = +100 \mu\text{A}, V_{DS} = 0$	
Gate to source breakdown voltage	$V_{(BR)GSS}$	-12	_	_	V	$I_G = -100 \mu\text{A}, V_{DS} = 0$	
Gate to source leak current	I _{GSS}	_	_	+10	μΑ	$V_{GS} = +10 \text{ V}, V_{DS} = 0$	
Gate to source leak current	I _{GSS}	_	_	-10	μΑ	$V_{GS} = -10 \text{ V}, V_{DS} = 0$	
Drain to source leak current	I _{DSS}	_	_	1	μΑ	$V_{DS} = 60 \text{ V}, V_{GS} = 0$	
Gate to source cutoff voltage	$V_{GS(off)}$	0.4	_	1.4	V	$V_{DS} = 10 \text{ V}, I_{D} = 1 \text{ mA}$	
Drain to source on state resistance	R _{DS(on)}	_	173	225	mΩ	$I_D = 1 \text{ A}, V_{GS} = 4.5 \text{ V}^{\text{Note4}}$	
Drain to source on state resistance	R _{DS(on)}	_	207	290	mΩ	$I_D = 1 \text{ A}, V_{GS} = 2.5 \text{ V}^{\text{Note4}}$	
Forward transfer admittance	y _{fs}	2.3	3.5	_	S	$I_D = 1 \text{ A}, V_{DS} = 10 \text{ V}^{\text{Note4}}$	
Input capacitance	Ciss	_	200	_	pF	V _{DS} = 10 V	
Output capacitance	Coss	_	25	_	pF	$V_{GS} = 0$	
Reverse transfer capacitance	Crss	_	13	_	pF	f = 1 MHz	
Turn - on delay time	t _{d(on)}	_	7	_	ns	I _D = 1 A	
Rise time	t _r	_	28	_	ns	V _{GS} = 10 V	
Turn - off delay time	t _{d(off)}	_	30	_	ns	$R_L = 10 \Omega$	
Fall time	t _f	_	4	_	ns	$Rg = 4.7 \Omega$	
Total gate charge	Qg		2.4	_	nC	V _{DD} = 10 V	
Gate to Source charge	Qgs	_	0.4	_	nC	$V_{GS} = 4.5 \text{ V}$	
Gate to drain charge	Qgd	_	0.4	_	nC	$I_D = 2 A$	
Body - drain diode forward voltage	V_{DF}	_	0.8	_	V	$I_F = 2 A$, $V_{GS} = 0$ Note4	

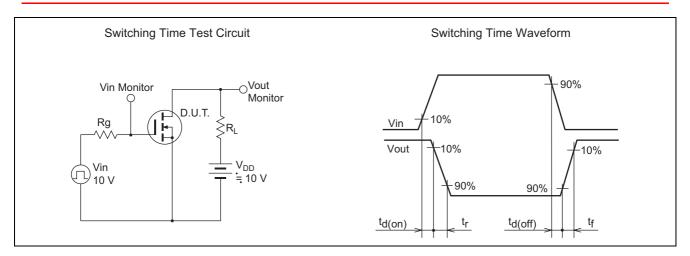
Notes: 4. Pulse test

Main Characteristics

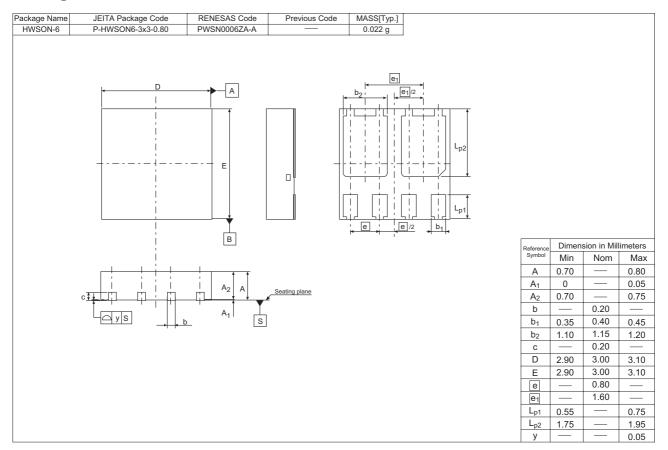








Package Dimensions



Ordering Information

Part No.	Quantity	Shipping Container
RQM2201DNSTL-E	2000 pcs.	φ178 mm reel, 8 mm Emboss taping
RQM2201DNSTR-E	2000 pcs.	φ178 mm reel, 8 mm Emboss taping

Renesas Technology Corp. sales Strategic Planning Div. Nippon Bldg., 2-6-2, Ohte-machi, Chiyoda-ku, Tokyo 100-0004, Japan

- Renesas lechnology Corp. Sales Strategic Planning Div. Nippon Bldg., 2-6-2, Ohte-machi, Chiyoda-ku, Tokyo 100-0004, Japan Notes:

 1. This document is provided for reference purposes only so that Renesas customers may select the appropriate Renesas products for their use. Renesas neither makes warrantes or representations with respect to the accuracy or completeness of the information in this document nor grants any license to any intellectual property girbs to any other rights of representations with respect to the information in this document in this document of the purpose of the respect of the information in this document in the product data, diagrams, charts, programs, algorithms, and application circuit examples.

 3. You should not use the products of the technology described in this document for the purpose of military use. When exporting the products or technology described herein, you should follow the applicable export control laws and regulations, and procedures required by such laws and regulations, and procedures required to change without any plan protein. Before purchasing or using any Renesas products listed in this document, in the development is satisfied. The procedure is a such as that disclosed through our website, (http://www.renesas.com)

 3. Renesas has a used reasonable care in compling the information included in this document, but requires a subject to the procedure of the procedure of the procedure of t



RENESAS SALES OFFICES

http://www.renesas.com

Refer to "http://www.renesas.com/en/network" for the latest and detailed information.

Renesas Technology America, Inc.

450 Holger Way, San Jose, CA 95134-1368, U.S.A Tel: <1> (408) 382-7500, Fax: <1> (408) 382-7501

Renesas Technology Europe Limited
Dukes Meadow, Millboard Road, Bourne End, Buckinghamshire, SL8 5FH, U.K.
Tel: <44> (1628) 585-100, Fax: <44> (1628) 585-900

Renesas Technology (Shanghai) Co., Ltd.
Unit 204, 205, AZIACenter, No.1233 Lujiazui Ring Rd, Pudong District, Shanghai, China 200120 Tel: <86> (21) 5877-1818, Fax: <86> (21) 6887-7898

Renesas Technology Hong Kong Ltd.
7th Floor, North Tower, World Finance Centre, Harbour City, 1 Canton Road, Tsimshatsui, Kowloon, Hong Kong Tel: <852> 2265-6688, Fax: <852> 2730-6071

Renesas Technology Taiwan Co., Ltd. 10th Floor, No.99, Fushing North Road, Taipei, Taiwan Tel: <886> (2) 2715-2888, Fax: <886> (2) 2713-2999

Renesas Technology Singapore Pte. Ltd.
1 Harbour Front Avenue, #06-10, Keppel Bay Tower, Singapore 098632 Tel: <65> 6213-0200, Fax: <65> 6278-8001

Renesas Technology Korea Co., Ltd. Kukje Center Bldg. 18th Fl., 191, 2-ka, Hangang-ro, Yongsan-ku, Seoul 140-702, Korea Tel: <82> (2) 796-3115, Fax: <82> (2) 796-2145

Renesas Technology Malaysia Sdn. Bhd
Unit 906, Block B, Menara Amcorp, Amcorp Trade Centre, No.18, Jalan Persiaran Barat, 46050 Petaling Jaya, Selangor Darul Ehsan, Malaysia Tel: <603> 7955-9390, Fax: <603> 7955-9510